Indiana soccer	
COACHING ED	<i>r</i>

Season Spring 2016

Age Group U8

Week

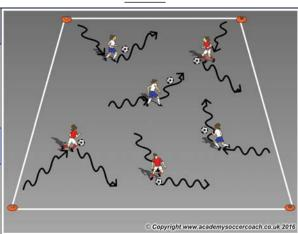
Stage 1 Pattern Dribbling

Duration 8 mins

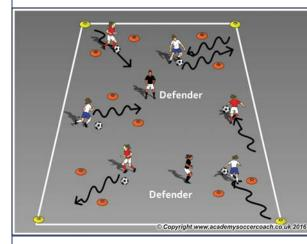
In a 15Wx20L yard grid, each player has a ball, all patterns completed using both feet. 1. Push the ball with the outside of the foot (pinky toe) then the inside (big toe), favorite foot first, then the other foot, repeat, "outside, inside, outside, inside". 2. Inside right foot to inside left foot then roll the ball from right to left (w/bottom of foot or toe roll), now start w/inside left foot, "touch, touch, roll, touch, touch, roll".

Variations	Activity Time 90 s	secs Rest	30 secs	Intervals	4
------------	--------------------	-----------	---------	-----------	---

Round 1: Players do pattern #1 w/both feet, then pattern #2 with both feet, repeat. Round 2: Add new pattern #3. Push the ball twice w/the laces then draw a circle around the ball, "laces, laces, circle", use other foot, "laces, laces, circle", repeat. Round 3: Combine patterns #1, #2, & #3, "Talk to your feet!"



6



Stage 2 Dribbling Gates with Defenders

Duration 8 mins

In 15Wx20L grid place multiple gates (2 cones, 2 yards apart). Each player has a ball and must dribble through the gates to score points. See "Variations" on how to score points. After a a few Rounds add "Defenders"; players without a ball to the game. Defenders try to steal ball from the Dribblers. If a Defender steals a ball they become a Dribbler and can score through the gates. Coach(es) start as Defenders.

Variations

Activity Time 90 secs

Rest 30 secs

ecs Intervals

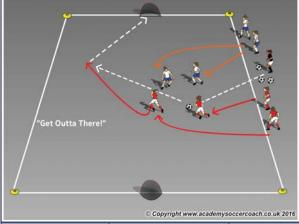
Round 1-2: Dribble through as many gates as you can, beat your score. Round 3: Score by dribbling through a gate, turn (with inside of the foot or a drag back) and go back through the same gate.

Round 4: Add defender(s), if your ball is stolen, go steal a ball from another player.

Stage 3Gates PassingDuration8 minsIn a 15Wx20L yard grid set up several gates (two cones 2 yards apart). Players get in
pairs with one soccer ball. Players must pass the soccer ball through the gate to
their teammate in order to score a point. Players keep track of their points. Each
round try to beat the previous score. Have players use the inside of the foot to pass
and receive the ball from their teammate.8 mins

Round 1: Players make 1 pass through a gate for a point, and go on to the next gate. Round 2: Players make 2 passes through a gate for a point and go to the next gate. Round 3: Players use only their weaker foot to make their passes through the gate. Round 4: Players can use any part of their foot to pass or receive the pass.





Duration 8 mins Stage 4 **Get Outta There!** In a 15Wx20L yard grid, a goal on each end line. The coach and all the soccer balls are on the sideline at midfield. Coach divides the players into two teams; 1 team starts on the coach's right and the other on the left. When the coach plays a ball onto the field, 2 players from each team enter the field and try to score in the opponent's goal. After a goal or ball out of bounds coach calls "Get Outta There!" Variations Activity Time 90 secs Rest 30 secs Intervals 4 Round 1: Two players from each team play 2v2 until a goal or the ball is out of bounds. When the coach says "Get Outta There!", players leave the field immediately. Coach plays a new ball onto the field for the next 2v2. Rounds 2-4: Coach can make games 3v2, 3v3 as players get back to their teams.

Game - 4v4Duration - 25 minsSet up a 20W x 30L yard field and scrimmage. Take plenty of breaks for rest and water.